Protest Prosthetics Making iterations using photo references to get a sense of scale.

Erik Scollon

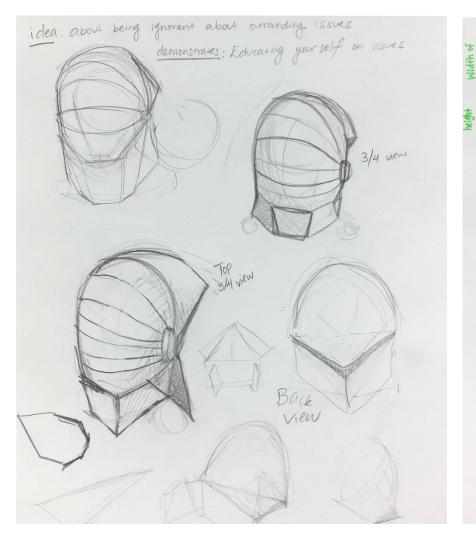
Associate Professor, First Year CORE Studio Program California College of the Arts, San Francisco, CA <u>escollon@cca.edu</u> & Instagram: @erikscollon

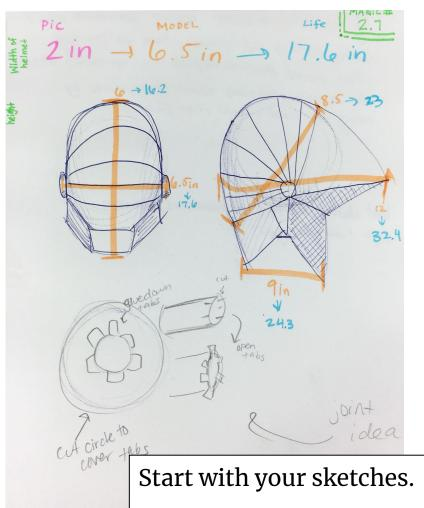
Use photographs of yourself from multiple viewpoints to experiment with ideas.

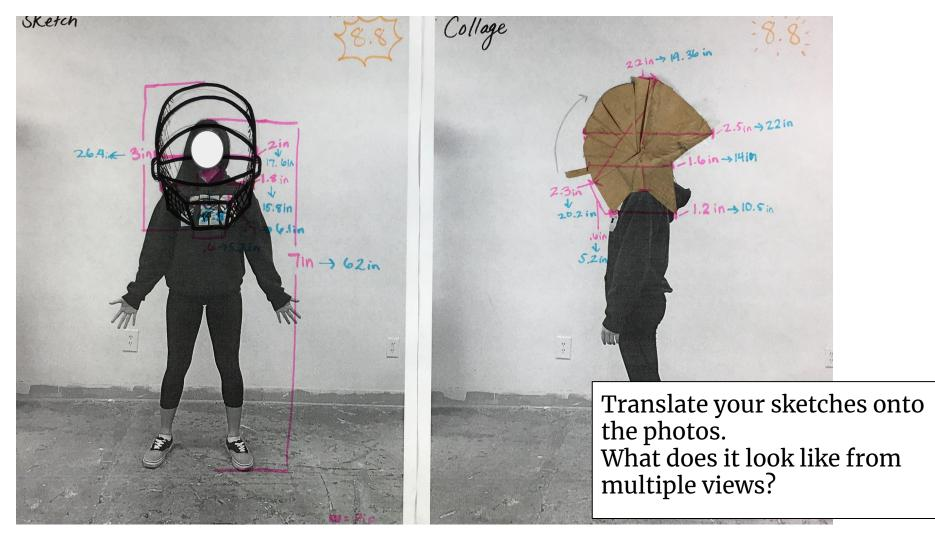
- Try out at least three different ideas.
- Répresent each idea from two or three viewpoints.
- Try different materials.
- Cóllage reference images onto your photos.

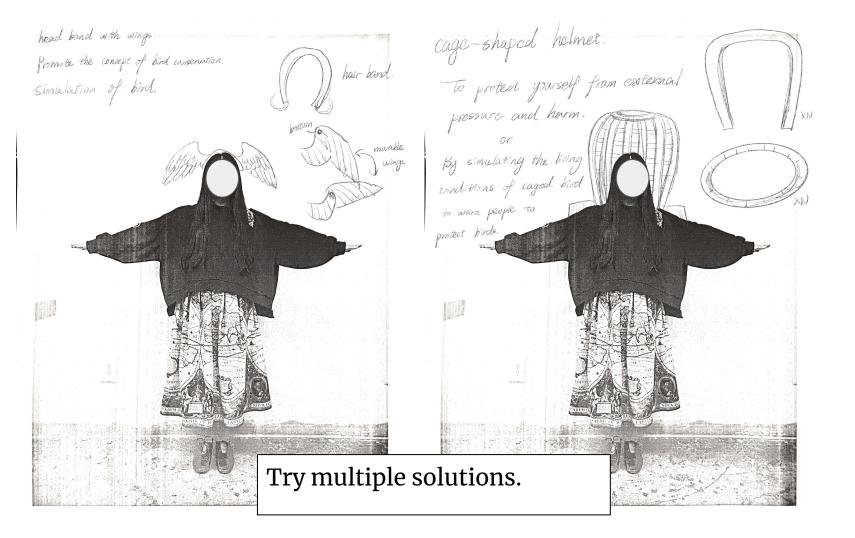
- Use photoshop or procreate.
 Be fearless while drawing.
 Try out many combinations of ideas.


Draw directly on your photos. You can print and draw directly on paper. Draw in your own style. Make it fun. 3-4 layers????

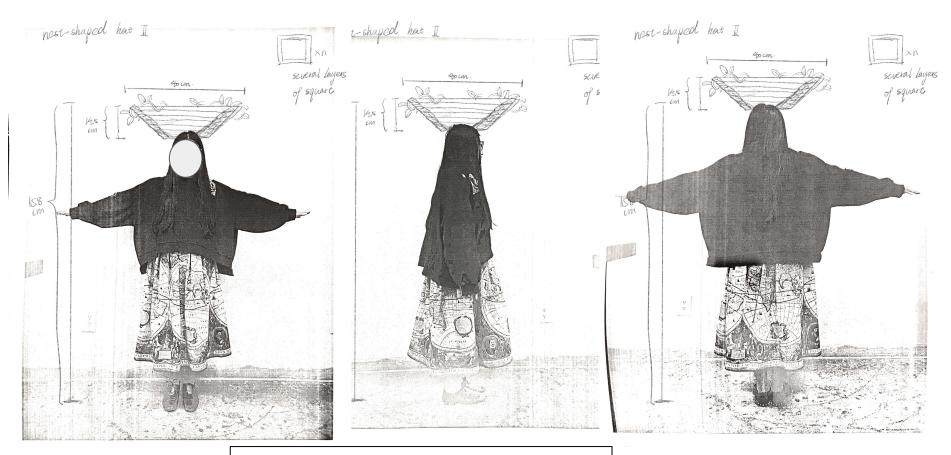







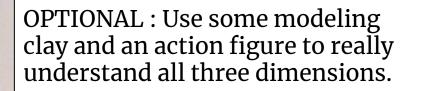






This student explored three different views of one idea.





This student used both strategies to explore their idea.

01

The best iterations....

- Try to understand multiple views.
- Explore a lot of ideas.
- Aren't satisfied with just a few solutions.
- Use multiple materials to figure things out.
- Give you a sense of scale.a list of inspirations and how to find them again.



SUBMIT

Share your results of at least three different ideas. Make sure each idea has

- Front view
- Side view
- Detail views are optional.
- Explore the ideas in different materials.